CSUN Follow-Up Project

College of Health & Human Development:

Undergraduate Programs

Bachelors in Communication Disorders

CSUN Follow-Up Groups: Descriptions

<u>Success Stories</u>: Students who entered CSUN in 1995-2005 as Freshmen or Transfers who graduated from CSUN with Bachelor's degrees only.

<u>Problem Children</u>: Students who entered CSUN in 1995-2005 as Freshmen or Transfers who dropped out of CSUN and did *not* complete degrees elsewhere.

<u>Stars</u>: Students who entered CSUN in 1995-2005 as Freshmen or Transfers, completed Bachelor's degrees at CSUN *or* elsewhere, *and* completed a Graduate degree elsewhere.

Other People's Children: Students who entered CSUN in 1995-2005 as Freshmen or Transfers, left CSUN before completing a degree, and earned Bachelor's degrees elsewhere.

Notes

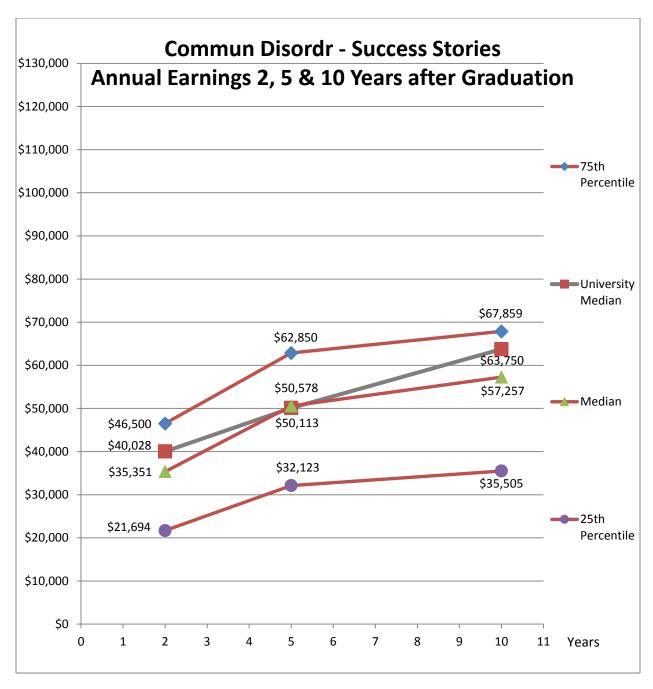
- 1. Earnings are adjusted to 2012 Dollars.
- 2. Earnings are reported for California workers whose earnings are covered by Unemployment Insurance at 2, 5 and 10 years after education exit.
- 3. Individuals are included in each time period if they have *no more than* two (2) consecutive quarters without earnings in that time period.

Health & Human Development Bachelors in Communication Disorders

	2 years after education exit				
Path	Average	Median	Number of students found	Potential number of students to find	Percentage of students found
Success Stories	\$33,244	\$35,351	59	90	66%
Problem Children	\$27,886	\$25,615	17	28	61%
Stars	\$64,517	\$64,105	104	127	82%
Other People's Children	Too little or no information.				

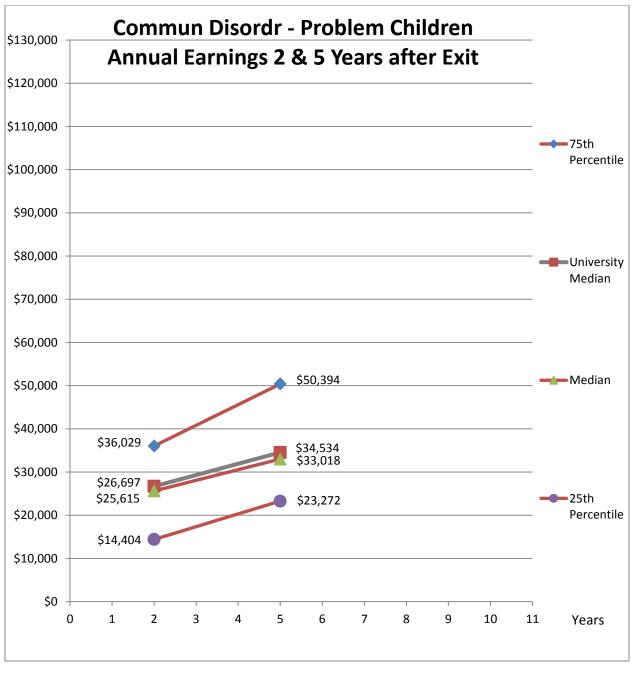
	5 years after education exit				
Path	Average	Median	Number of students found	Potential number of students to find	Percentage of students found
Success Stories	\$49,301	\$50,578	45	81	56%
Problem Children	\$41,476	\$33,018	15	27	56%
Stars	\$65,367	\$67,316	63	84	75%
Other People's Children	Too little or no information.				

	10 years after education exit				
Path	Average	Median	Number of students found	Potential number of students to find	Percentage of students found
Success Stories	\$52,157	\$57,257	16	35	46%
Problem Children	Too little or no information.				
Stars	\$58,012	\$70,461	28	35	80%
Other People's Children	Too little or no information.				



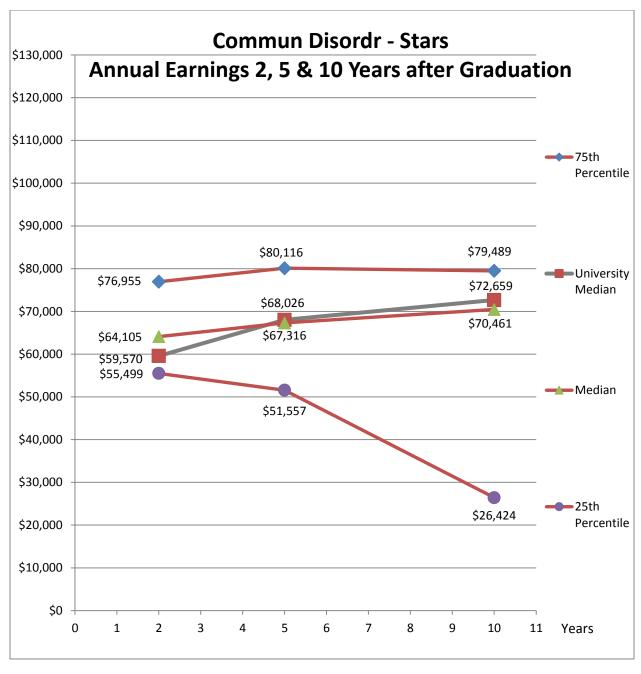
Year 2	Year 5	Year 10
Number found = 59/90	Number found = 45/81	Number found = 16/35
Percentage found = 66%	Percentage found = 56%	Percentage found = 46%

- 1. Earnings are adjusted to 2012 Dollars.
- 2. Success Stories: Students who entered CSUN in 1995-2005 as Freshmen or Transfers who graduated from CSUN with Bachelor's degrees only.
- 3. Earnings are reported for California workers whose earnings are covered by Unemployment Insurance at 2, 5 and 10 years after education exit.
- 4. Individuals are included in each time period if they have no more than two (2) consecutive quarters without earnings in that time period.



Year 2	Year 5	
Number found = 17/28	Number found = 15/27	
Percentage found = 61%	Percentage found = 56%	

- 1. Earnings are adjusted to 2012 Dollars.
- 2. Problem Children: Students who entered CSUN in 1995-2005 as Freshmen or Transfers who dropped out of CSUN and did not complete degrees elsewhere.
- 3. Earnings are reported for California workers whose earnings are covered by Unemployment Insurance at 2, 5 and 10 years after education exit.
- 4. Individuals are included in each time period if they have no more than two (2) consecutive quarters without earnings in that time period.



Year 2	Year 5	Year 10	
Number found = 104/127	Number found = 63/84	Number found = 28/35	
Percentage found = 82%	Percentage found = 75%	Percentage found = 80%	

- 1. Earnings are adjusted to 2012 Dollars.
- 2. Stars: Students who entered CSUN in 1995-2005 as Freshmen or Transfers, completed Bachelor's degrees at CSUN or elsewhere, and completed a Graduate degree elsewhere.
- 3. Earnings are reported for California workers whose earnings are covered by Unemployment Insurance at 2, 5 and 10 years after education exit.
- 4. Individuals are included in each time period if they have no more than two (2) consecutive quarters without earnings in that time period.